



95 Express Monthly Operations Report – May 2016

General

In total, the 95 Express Lanes:

- Serviced 1,889,380 vehicle trips in May 2016 (approximately 9.51 million trips in 2016 to date), bringing the total since opening (December 5, 2008) to approximately 140.4 million trips.
- ✓ Had estimated monthly toll revenue of \$2.81 million in May 2016 (approximately \$14.8 million in 2016 to date), bringing the total revenue since opening to date to approximately \$139.3 million.

Decreased to a total of 9,028 registered vehicles; resulting in 73,164 toll exempt trips.

May 2016 Statistics	<u>Southbound</u>				Northbound				
Total Trips	977,783				911,597				
Exempt Trips	38,048				35,116				
						· · · · ·			
Revenue	\$1,223,393			\$1,589,742					
Tolls									
- Range	\$0.00 - \$10.50				\$0.00 - \$10.50				
- Avg. Weekday	\$1.67			\$2.50					
 Avg. Peak Period** 	\$2.86				\$6.72				
- Avg. Weekend	\$0.66			\$0.59					
- Avg. Off Peak	\$1.31			\$1.44					
- 85 th Percentile	\$3.00			\$5.50					
						·			
Volume (veh)	EL			LL	EL		LL		
- Avg. Weekday	34,51	17 1		04,323	31,580		1(103,216	
 Avg. Peak Period** 	9,10	,102		L6,464	6,902		1	6,388	
		T				1			
Speed (mph)	EL	LL		Δ	EL	LL		Δ	
- Avg. Overall	65	57		8	64	58	58 6		
 Avg. Peak Period** 	57	42		15	48	30		18	
Operated Above 45 MPH	99.0%				95.7%				
Remained Open to Motorists	95.0%				93.0%				
Closed due to Planned Construction	2.9%				3.1%				
Closed due to Non-recurring Events	2.1%				3.9%				
EL (Express Lanes); LL (Local Lanes); **Peak Period	is defined as	s 6-9 AM	(sou	thbound) an	d 4-7 PM (no	rthboun	d).		

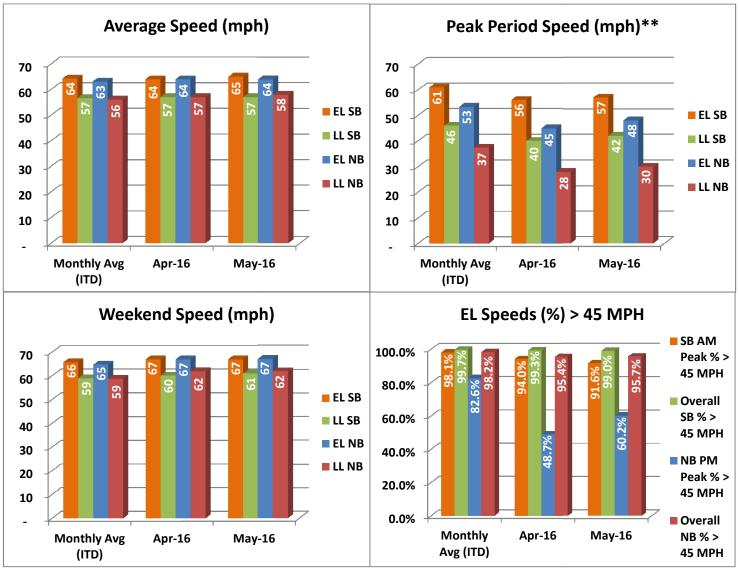






Operations/Traffic Statistics - Speed Data

** Peak Period is defined as 6-9 AM (southbound) and 4-7 PM (northbound).



NOTE: ITD = Inception to Date; EL = Express Lanes; LL = Local Lanes

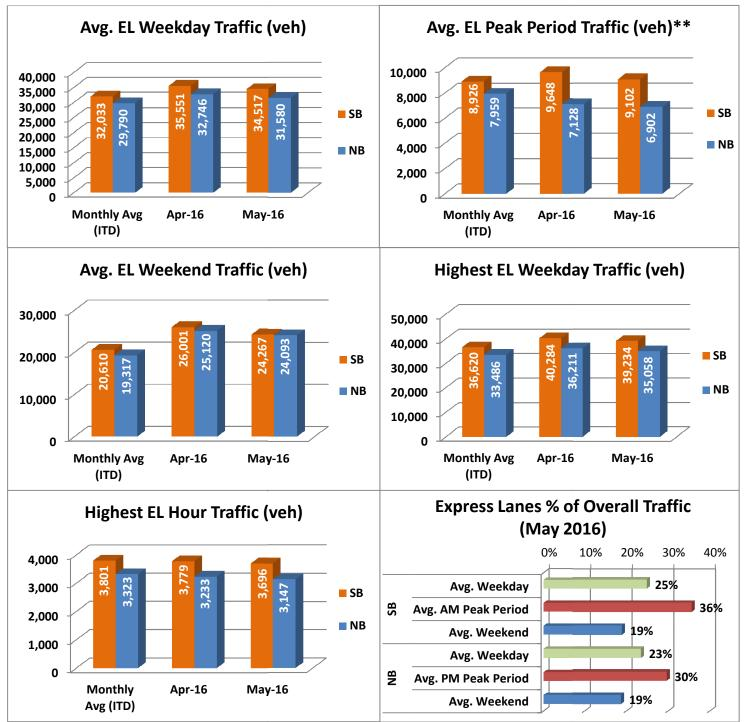






Operations/Traffic Statistics - Volume Data

** Peak Period is defined as 6-9 AM (southbound) and 4-7 PM (northbound).



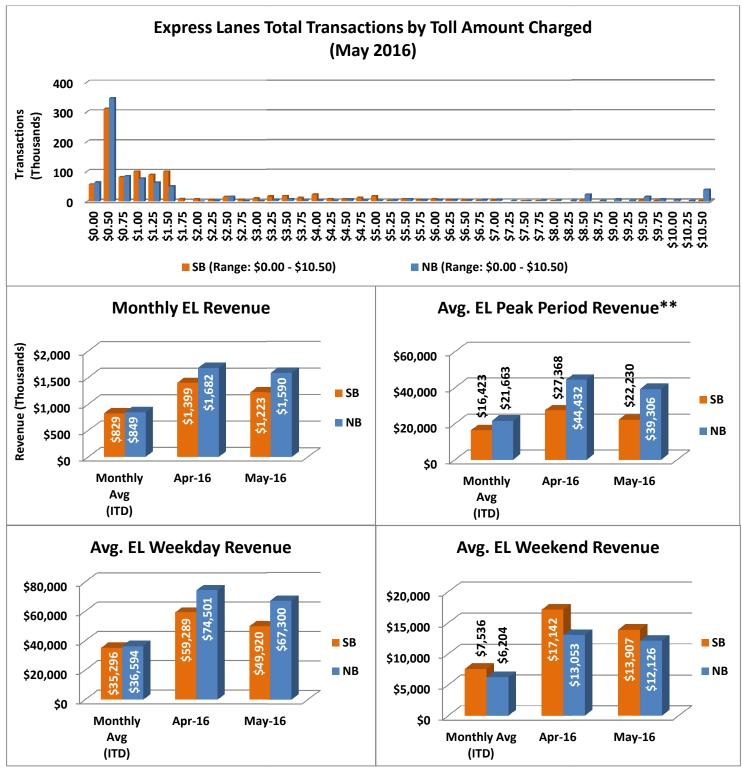
NOTE: ITD = Inception to Date





Revenue/Tolls Statistics

** Peak Period is defined as 6-9 AM (southbound) and 4-7 PM (northbound).



NOTE: ITD = Inception to Date

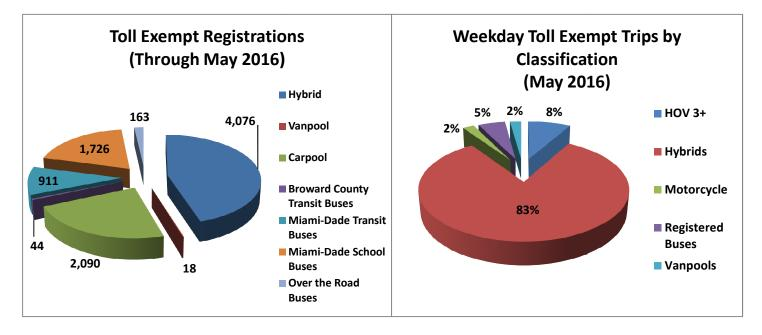
SUTIQUIDE



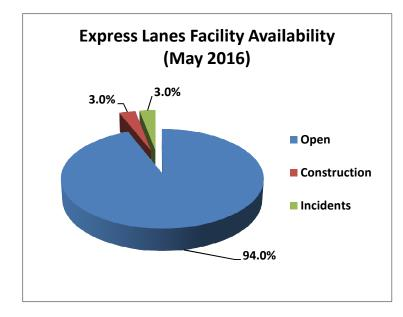


Registrations—Toll Exempt Trips

The total registrations through May 2016 decreased to 9,028. The Weekday Toll Exempt Trips for this month are shown by classification below.



Facility Availability



The entire 95 Express lanes (both directions) were open to motorists 94.0% of the time. while closed 3.0% due to 9 planned construction/ maintenance events (each lasting approximately 5 hours, 0 minutes in duration, on average) and 3.0% due to 123 non-recurring events (each lasting approximately 22 minutes in duration, on average).



